

CATALOGUE 2022

Your interior to you Design!





About us

GATES CREATIONS was founded in 2021 and was born from a ten-year experience in the design and manufacture of elements for the industrial work.

Gates Creations is a company specialized in the manufacture of aluminum products

and is dedicated to the production of gates, pedestrian gates, fences and balustrades from the French territory and also for other countries.

Mission

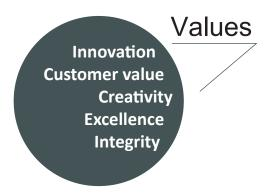
Our mission is to offer a range of products: fences, gates, pedestrian gates, and balustrades that are made to measure, innovative and high quality, while fulfilling our obligations to society and the environment.

Our products are made of quality and know-how, which is a guarantee of trust four our customers.

Vision

To provide our customers with our experience in design and manufacture through innovative and quality products.

To be the reference company for costumers and be able to deliver our products directly.



SUMMARY



PAGE 04

Choose your model
Models exclusively personalized to measure and available in 4 ranges: City, Élégance, Classique and Treasure.

PAGE 07

City

The City Collection Is composed of contemporary style models.

PAGE 17

Élégance

The Élégance Collection combines modernity and simplicity with a touch of raffi nement.

PAGE 23

Classique

The Classique collection offers more sober models, a traditional point.

PAGE 29

Trésor

The Trésor collection presents semi-modern models with a touch of originality.

PAGE 37

Lasers Decorations

A range of laser decorantions to choose from to better customize your project.

PAGE 44

Color Chart

We offet standard RAL Matt, Sanded or Textured colors as options.

PAGE 46

Take your measurements

A guide for taking the necessary measurementes.

PAGE 49

Your project

You have a Project in mind? Send us your design, together we will create your projetc.

Harmonize your exterior.

Our Products are made of aluminum, made to measure, easy to maitain and resistant to climate changes.

Soapy water maintenance is simples and effective for preserving and keeping your gate clean.

Our Expertise and your Creativity, stunning results.

Create with us your ecological and economical custom aluminum solution.

Before you start, find out about the regulations in force in your municipality and consult the local urban plan.


Our gates comply with urban planning standards.


We support you to make your project a reality.

We offer timeless and eco-friendly models in 4 customizable ranges with solutions adapted to different styles.

For an aesthetic and coherent whole take into account the style of your property.

Aluminum gates are a great choice for creating millwork that blends in perfectly with your home's environment.





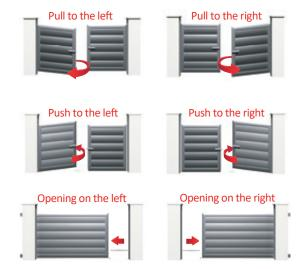
Choose your model

1 | Type and Opening of the gate

We offer swing gates and sliding gates.

The swing gate is characterized by two symmetrical or asymmetrical leaves opening to the outside (right or left hand pull) or inside (right or left hand push) of the property and requires a space for opening.

The sliding gate opens sideways to the right or left and requires space on the sides for its opening and proper operation.



2 The model

The City Collection consist of contemporary style models with customizable laser decor.

The Élégance Collection combines modernity and simplicity with a refined touch, a collection with a pure and contemporary aesthetic

The Classique Collection offer more sober models with horizontal or vertical blades, a more traditional collection.

The Trésor Collection present semi-modern models, a mix of the Elégance and Classique ranges with a touch of originality.

3 Visibility

The gate is an essential element for your exterior, it definishes your degree of privacy and secures your home.

Installing a gate allows you to secure the exterior of your home with a degree of discretion and privacy.

An openwork gate is allows more visibility.

A semi-open gate allows visibility on the upper part of the gate depending on the model chosen.

A solid gate provides a greater degree of privacy depending on the height of the gate.

4 The Color

Choose your color and discover our color chart p. 52

A wide range of RAL colors with matt or sanded finish.

If in doubt, do not hesitate to ask for a sample.

5 Decorative laser decor

Gates Creations offer a range of laser-cut aluminum laser decor for gates, fences, and pedestrian gates, with a wide choice of customizable patterns.

The laser cut can be more or less open, depending on the desired design, and brings a decorative touch. Our decorative laser decor are perfectly adjustable to the chosen patterns and guarantee an aesthetic result according to your choice, perfect for all types of gates and fences.

Our designs can be customized to beautify and propose the desired degree of privacy. Do not hesitate to contact us or send us a sketch to make your laser cut, our design office will take care of your project.

6 The accessories

To bring an original touch or more luminosity the accessories are essential.

Finishes, handles, glazing, leds, acessories harmonize your project and for more comfort also motorized.

For more information our technical team is at your disposal.



The Trésor Collection present semi-modern models, a mix of the Elégance and Classique ranges with a touch of originality.





Paris Ref 001 p.08

Berlin Ref 004 p.09

Turin Ref 007 p.09

Varsovie Ref 012 p.10

Madrid Ref 014 p.10

Dublin Ref 016 p.11

Lisbonne Ref 017 p.12

Barcelone Ref 018 p.13

Londres Ref 021 p.13

Vienne Ref 022 p.14

Sofia Ref 026 p.14

Lyon Ref 027 p.15

Parme Ref 030 p.15

CITY Collection



CITY Collection





200MM BLADES RAL of your choice 20 MM Metalic Frieze





SWING GATE Ref: B001 Available in motorized version



SLIDING GATE Ref: C001


FENCES Ref: CL001

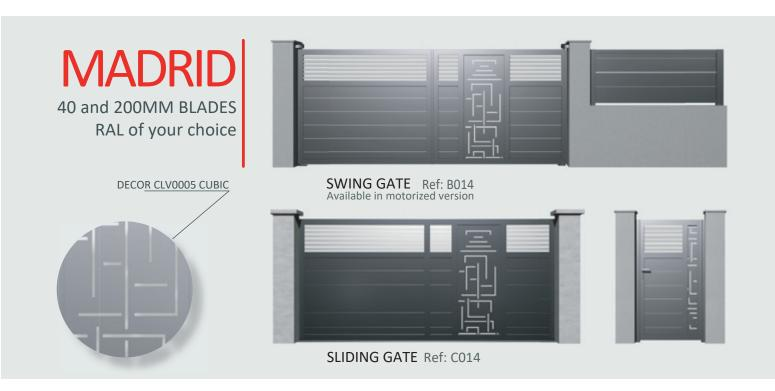
PEDESTRIAN GATES





CITY Collection







DUBLIN

300MM BLADES RAL of your choice





SWING GATE Ref: B016 Available in motorized version




SLIDING GATE Ref: C016



FENCES Ref: CL001

PEDESTRIAN GATES Ref: P016

CITY Collection



LISBONNE

100, 200 and 300MM BLADES RAL of your choice





SWING GATE Ref: B017 Available in motorized version



SLIDING GATE Ref: C017

FENCES Ref: CL001



PEDESTRIAN GATES Ref: P017

BARCELONE

100MM BLADES RAL of your choice





SWING GATE Ref: B018 Available in motorized version







PEDESTRIAN GATES Ref: P018

LONDRES

300 MM BLADES RAL of your choice 20 MM Metalic Frieze





SWING GATE Ref: B021 Available in motorized version



SLIDING GATE Ref: C021



FENCES Ref: CL003

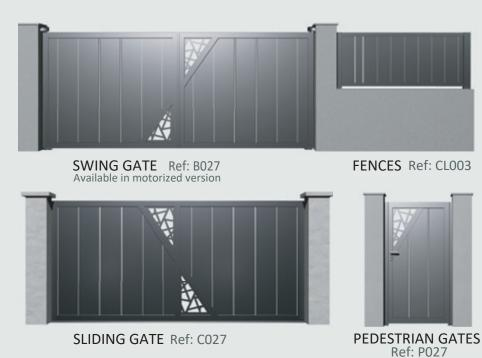
PEDESTRIAN GATES

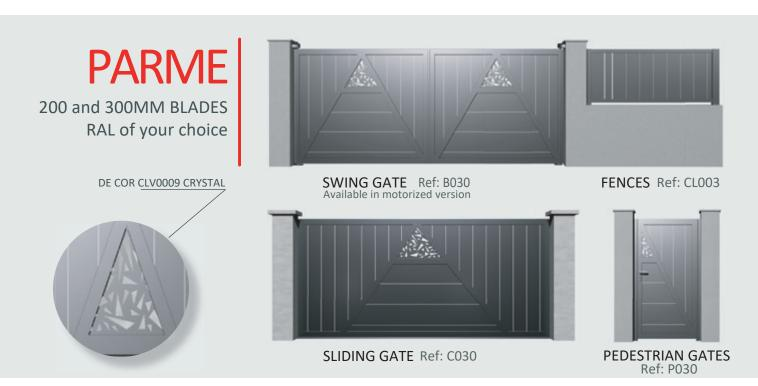
CITY Collection











CITY



REF C001 PARIS



REF C004 BERLIN



REF C007 TURIN



REF C012 VARSOVIE



REF C014 MADRID



REF C016 DUBLIN



REF C017 LISBONNE



REF C018 BARCELONE



REF C021 LONDRES



REF C022 VIENNE



REF C026 SOFIA



REF CO27 LYON



REF C30 PARME





Grace Ref 005 p.18

Style Ref 008 p.19

Harmonie Ref 009 p.20

Luxe Ref 013 p.21

ÉLÉGANCE Collection



ÉLÉGANCE Collection









ÉLÉGANCE Collection









ÉLÉGANCE







REF COO8 STYLE



REF CO09 HARMONIE



REF C013 LUXE





Wagner Ref 010 p.24

Chopin Ref 002 p.25

Mozart Ref 003 p.25

Verne Ref 011 p.26

Balzac Ref 031 p.27

Puccini Ref 032 p.27

CLASSIQUE Collection



CLASSIQUE Collection



WAGNER

100 and 200MM BLADES
RAL of your choice
20 MM Metalic Frieze







CLASSIQUE Collection





Ref: P011





CLASSIQUE







Or Ref 019 **p.30**

Rubis Ref 006 p.31

Diamant Ref 015 p.31

Argent Ref 020 p.32

Ambre Ref 023 p.33

Agate Ref 024 p.33

Saphir Ref 025 p.35

Émeraude Ref 028 p.35

Améthyste Ref 029 p.34

TRÉSOR Collection




TRÉSOR Collection










TRÉSOR Collection









TRÉSOR Collection





40 and 300MM BLADES RAL of your choice






SLIDING GATE Ref: C029

PEDESTRIAN GATES Ref: P029





TRÉSOR









REF CO25 SAPHIR



REF CO15 DIAMANT



REF CO23 AMBRE



REF CO28 ÉMERAUDE



REF CO19 OR



REF CO24 AGATE



REF CO29 AMÉTHYSTE

The two secrets of success: Quality and Creativity.

Paul Bocuse













CLV0002 LINEA



CLV0003 MUSE



CLV0004 ALFA




CLV0005 CUBIQUE



CLV0006 SOLEIA



CLV0007 ETOILE



THEO



CLV0009 CRISTAL



CLV0010 SPIDER



CLV0011 FLORA




CLV0012 STELLA



CLV0013 PLANETA



CLV-A001



CLV-A002



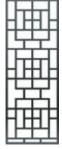
CLV-A003



CLV-A004



CLV-A005



CLV-A006



CLV-A007



CLV-A008



CLV-A009



CLV-A010



CLV-A011



CLV-A012




CLV-A013



CLV-A014



CLV-A015



CLV-A016



CLV-A017



CLV-A018



CLV-A019



CLV-A020



CLV-A021



CLV-A022



CLV-A023



CLV-A024



CLV-A025



CLV-A026



CLV-A027



CLV-A028



CLV-A029



CLV-A030




CLV-A031



CLV-A032



CLV-A033



CLV-A034



CLV-A035



CLV-A036



CLV-A037



CLV-A038



CLV-A039





CLV-A040



CLV-A 041









CLV-A045



































CLV-A054

CLV-A055

CLV-A056

CLV-A057

CLV-A058

CLV-A059



CLV-A060
























CLV-A070



CLV-A071



CLV-A072



CLV-A073



CLV-A074



CLV-A075



CLV-A076



CLV-A077



CLV-A078



CLV-A079




CLV-A080



CLV-A081



CLV-A082



CLV-A083



CLV-A084





CLV-A086



CLV-A087



CLV-A088



CLV-A089



CLV-A090



CLV-A091



CLV-A092




CLV-A093



CLV-A094























CLV-A097

CLV-A098

CLV-A099

CLV-A100

CLV-A101

CLV-A102

CLV-A103

CLV-A104







CLV-A106



CLV-A107



CLV-A108



CLV-A109



CLV-A110





Vertical L = 600MM and height up to 2000MM (Gates)

Vertical decoration of L = 150MM (Pedestrian Gates) Horizontal in the center of H = 200MM(gates width up to 6500 MM)

Upper of lower horizontal decoration H = 350MM (gates width up to 6500 MM).







Would you like to customize your laser decoration? Send us your project, our design office will take care of the rest.
























RAL COLORS * FINISIH: MATT - SANDED - TEXTURED

RAL 9007

RAL 9006

RAL 9010

RAL 9011

RAL 9016

RAL 9017

RAL 1001	RAL 1013	RAL 1015	RAL 1016	RAL 1018	RAL 1019	RAL 1028	RAL 2004	RAL 3000	RAL 3002
RAL 3003	RAL 3004	RAL 3005	RAL 3007	RAL 3011	RAL 3020	RAL 4005	RAL 4006	RAL 5002	RAL 5003
RAL 5005	RAL 5008	RAL 5010	RAL 5011	RAL 5014	RAL 5015	RAL 5017	RAL 5018	RAL 5023	RAL 5024
•	•								
RAL 6003	RAL 6005	RAL 6007	RAL 6009	RAL 6012	RAL 6016	RAL 6017	RAL 6018	RAL 6019	RAL 6021
RAL 6024	RAL 6029	RAL 7000	RAL 7001	RAL 7002	RAL 7003	RAL 7004	RAL 7005	RAL 7006	RAL 7008
RAL 7009	RAL 7010	RAL 7011	RAL 7012	RAL 7013	RAL 7015	RAL 7016	RAL 7022	RAL 7023	RAL 7024
RAL 7026	RAL 7030	RAL 7031	RAL 7032	RAL 7033	RAL 7034	RAL 7035	RAL 7036	RAL 7037	RAL 7038
RAL 7039	RAL 7040	RAL 7042	RAL 7043	RAL 7044	RAL 7045	RAL 7046	RAL 7047	RAL 8000	RAL 8001
RAL 8002	RAL 8003	RAL 8004	RAL 8007	RAL 8008	RAL 8011	RAL 8012	RAL 8014	RAL 8015	RAL 8016
RAL 8017	RAL 8019	RAL 8022	RAL 8023	RAL 8024	RAL 8025	RAL 8028	RAL 9001	RAL 9002	RAL 9003
DAI 0004	DAI 0005	PAL 0006	PAL 0007	PAL 0010	PAL 0011	PAI 0016	PAI 0017	PAI 9018	

RAL 9004

RAL 9005

RAL 9018

OTHERS* SANDED OR FINELY TEXTURED

CHART



























RAL 1015



RAL 5010















RAL 7035



















FINISH - SANDED - FINE TEXTURED

(Price with added value)

OTHER OPTIONS

Send us a sample.

LABEL

Thermolacquered products with the Qualicoat label.

PUNLICONT

GUARANTEE

10 year warranty on thermolacquer

*Non-contractual colors please confirm your RAL or send us a sample













Take your measurements

PEDESTRIAN GATES

Straight shape pedestrian gates

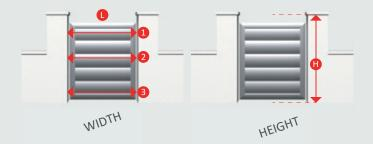
1 - Measure the distance between pillars in millimeters.

Take 3 measurements between pillars at 3 different locations.

Annotate the smallest dimension corresponding to the width

L = MM

2 - Measure the height of your pillars to the bottom of the cap H = MM



Choose the opening direction:



Pull to the right



Push to the left



Push to the right




GATES


Straight sliding gates Sliding on rails.

1 - Measure the distance between pillars and take 3 measurements between pillars at 3 different locations.

Annotate the smallest dimension corresponding to the width L = _____MM



3 - The space for the discharge (R) must be provided, i.e. the space for the opening (400MM) + the width (L) of the gate.



Choose the opening direction:





Straight swing gates

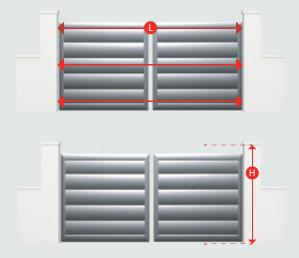
1 - Measure the distance between pillars (width in millimeters).

Take 3 measurements between pillars at 3 different locations.

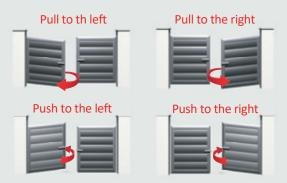
Annotate the smallest dimension corresponding to the width.

L= MM

2 - Measure the height of your pillars from the ground to the bottom edge of the cap.



Choose the opening direction:








1 - Measure the distance between pillars (width in millimeters).

Take 3 measurements between pillars at 3 different locations.

Annotate the smallest dimension corresponding to the width.

We calculate the number of posts required according to the length between pillars for each element.





2 - Measure the height of your pillars from the ground to the bottom edge of the cap.

Annotate the smallest dimension corresponding to the height.



Take your measurements

SLOPE



Sloping ground:

It is recommended to use a rangefinder to measure distances.

Width of the slope L =MM

Widths at level


L1 = MM

L2 = MM

L3 = MM

Height of the slope

H = MM







UNEVENNESS



Irregular pillars:

Indicate the smallest width between the pillars

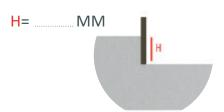
L= MM





Stall:

Take dimensions as shown:



Angles:

Take dimensions as shown:

L1= MM


L2= MM



Your Project

To achieve something extraordinary start by dreaming it.

Nelson Mandela



Start

Indicate the model and the reference:										
Model:	Refere	ence:								
Indicate RAL color, finition and laser decor reference if applicable:										
RAL:	Finition :		Decor Ref :							
■ SWING GATE	Width L=MM	Height H=MM								
☐ Pull to the left	☐ Pull to the right									
☐ Push to the left	ush to the left 🔲 Push to the right									
☐ Single door] Single door □ Dual equal doors □ Dual equal door									
☐ Motorization:	☐ Motorization:									
□ SLIDING GATE ON RAILS Width L=										
☐ Backflow on the left ☐ Bacflow on the right										
☐ Backflow										
☐ Motorization:										
PEDESTRIAN GATE Width L =MM Height H =MM										
☐ Pull to the left	☐ Pull to the right									
☐ Push to the left ☐ Push to the right										
Handle (YES / NO)										
☐ FENCE Width	L=MM Hei	ght <mark>H</mark> =MM								
☐ Dropout H=	MM	L1 =MM	L2 =MM							
☐ Slope°	L1 =MM	L2 = MM	L3 = MM							
Other:										


Gates Creations offers you quality products entirely created by you, ready to install to give your home more character.

Abutments shall be fi nished with plaster and the abutment cap shall not interfere with opening and operation.

Dimensions must not exceed: 6500 MM X 2000 MM.

NB: Position yourself from the outside with your back to the street.

Your Project









Contact us + 33 04 69 20 00 74 info@gates-creations.com













